



EMI/RFI Filter with very high attenuation for industrial applications

APPROVALS:







FIN40.(005 - 016).F

FEATURES

- Rated current from 5 to 24A
- · Low leakage current
- · Faston connections
- Panel mounting

MARKETS

- Conveyors
- · CNC machinery
- Variable frequency drives / servo drives
- · Medical equipment

BENEFITS

- 5 Year warranty
- Very high differential and common mode attenuation
- Compact design
- Suitable for medical applications

ORDERING CODE

FIN40 .016 .F

Model Current (A) Connection

F = Faston

M = Terminal block

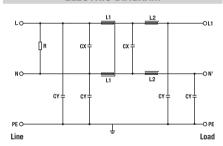


FIN40.024.M

ATTENUATION INDICATOR



ELECTRIC DIAGRAM



TECHNICAL SPECIFICATIONS

Nominal voltage	0 / 250 Vac
Frequency	50 – 60 Hz
Rated current	5 to 24A
Potential test voltage phase to phase	1750 Vdc (2 sec.)
Potential test voltage phase to ground	2150 Vdc (2 sec.)
Leakage current normal conditions	< 1.5 mA *
Leakage current worst conditions	< 5 mA
IP Protection	IP20
Overload capability	4 x Rated current (Switch ON)
	2 x In 10 seconds
	1.5 In for 10 minutes
Climatic class	-40 / +85° C
MTBF at 40°C	250.000 Hrs

Voltage 230 Vac phase to ground 50 Hz / 40°C



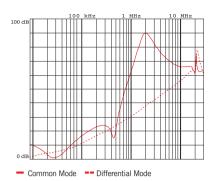
ELECTRICAL CHARACTERISTICS

FIN40	Rated Current 40°C	Rated Current 50°C	Power Loss (W)
.005.F	5	3	2
.010.F	10	7	2.7
.016.F	16	12	5
.024.M	24	20	6

CONNECTIONS

	PE		
Solid Cable (mm²)	Stranded Cable (mm²)	Terminal Block Torque (Nm)	Torque (Nm)
0.2 - 6	0.5 - 4	-	-
0.2 - 6	0.5 - 4	-	-
0.2 - 6	0.5 - 4	-	-
0.2 - 6	0.5 - 4	0.8	0.8

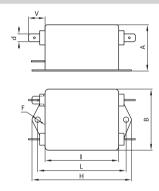
TYPICAL ATTENUATION



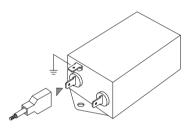
MECHANICAL DIMENSIONS mm

FIN40	A	В	٧	F	Н	1	L	N	d	Weight Kg.	Case
.005.F	29	51	13.5	4.5	84.5	63.5	74.5	-	6.5	0.13	1
.010.F	33	51	13.5	4.5	84.5	63.5	74.5	-	6.5	0.18	2
.016.F	39.5	51	13.5	4.5	97	75.5	86.5	-	6.5	0.26	3
.024.M	49.5	51	13	4.5	70	93	51	60	-	0.46	4

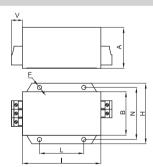
CASE 1, 2, 3



ASSEMBLY CONNECTION "F"



CASE 4



ASSEMBLY CONNECTION "M"

