



# EMI/RFI Filter with high attenuation for industrial applications

## **APPROVALS:**







**SCCR** by UL508A



FIN21.(003 - 020).M

#### **FEATURES**

- · Rated current from 3 to 20A
- High differential and common mode attenuation
- · Very low leakage current
- DIN rail mounting

#### **MARKETS**

- Conveyors
- · Vending machines
- · Industrial equipment
- PLCs

#### **BENEFITS**

- 5 Year warranty
- Suitable for medical applications
- · Compact design

#### **ORDERING CODE**

FIN21 .016 .M

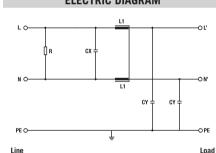
Model Current (A) Connection

M = Terminal block

#### ATTENUATION INDICATOR



## **ELECTRIC DIAGRAM**



#### **TECHNICAL SPECIFICATIONS**

Nominal voltage	0 / 250 Vac
Frequency	50 – 60 Hz
Rated current	3 to 20A
Potential test voltage phase to phase	1750 Vdc (2 sec.)
Potential test voltage phase to ground	2150 Vdc (2 sec.)
Leakage current normal conditions	< 1 mA *
Leakage current worst conditions	< 3 mA
IP Protection	IP20
Overload capability	4 x Rated current (Switch ON)
	2 x In 10 seconds
	1.5 In for 10 minutes
Climatic class	-40 / +85° C
MTBF at 40°C	250,000 Hrs

\* Voltage 230 Vac phase to ground 50 Hz / 40°C



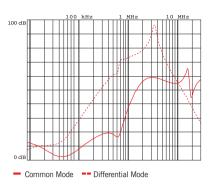
# **ELECTRICAL CHARACTERISTICS**

FIN21	Rated Current 40°C	Rated Current 50°C	Power Loss (W)
.003.M	3	2	1.5
.006.M	6	5	2.1
.010.M	10	8	2.8
.016.M	16	14	3.2
.020.M	20	17	4

# CONNECTIONS

	LINE		PE
Solid Cable (mm²)	Stranded Cable (mm²)	Terminal Block Torque (Nm)	Torque (Nm)
0.2 - 6	0.2 - 4	0.8	0.8
0.2 - 6	0.2 - 4	8.0	0.8
0.2 - 6	0.2 - 4	0.8	0.8
0.2 - 6	0.5 - 4	8.0	0.8
0.2 - 6	0.5 - 4	0.8	0.8

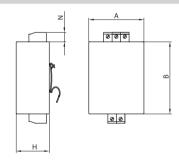
# TYPICAL ATTENUATION



## MECHANICAL DIMENSIONS mm

FIN21	A	В	Н	N	Weight Kg.	Case
.003.M	65	85	39	11	0.32	1
.006.M	65	85	39	11	0.32	1
.010.M	65	85	39	11	0.32	1
.016.M	65	85	39	11	0.32	1
.020.M	65	85	39	11	0.32	1

# CASE 1



# ASSEMBLY CONNECTION "M"

