

FIN27G



EMI/RFI Filter with excellent attenuation for industrial, residential and medical applications



FIN27G.(003 - 020).M

FEATURES

- Rated current from 3 to 20A
- Low leakage current
- DIN rail mounting
- Panel mounting available

MARKETS

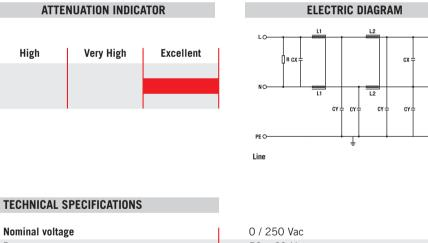
- Automated machinery
- CNC machinery
- Variable frequency drives / servo drives
- Medical equipment

APPROVALS: LEXING UL1283 CSA C22.2 ROHS CC SCCR by UL508A BENEFITS

- 5 Year warranty
- Excellent differential and common mode attenuation
- Compact design
- Designed for medical applications

ORDERING CODE

FIN27G	.016	.M
Model	Current (A)	Connection
		M = Terminal block



Nominal voltage	0 / 250 Vac
Frequency	50 – 60 Hz
Rated current	3 to 20A
Potential test voltage phase to phase	1750 Vdc (2 sec.)
Potential test voltage phase to ground	2150 Vdc (2 sec.)
Leakage current normal conditions	< 0.4 mA *
Leakage current worst conditions	< 1.5 mA
IP Protection	IP20
Overload capability	4 x Rated current (Switch ON)
	2 x In 10 seconds
	1.5 In for 10 minutes
Climatic class	-40 / +85° C
MTBF at 40°C	250.000 Hrs

* Voltage 230 Vac phase to ground 50 Hz / 40° C



OL.

ON

OPE

Load



FIN27G

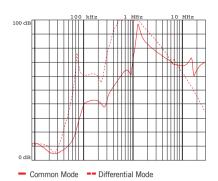
ELECTRICAL CHARACTERISTICS

FIN27G	Rated Current 40°C	Rated Current 50°C	Power Loss (W)			
.003.M	3	2	1.5			
.006.M	6	5	2.1			
.010.M	10	8	2.8			
.016.M	16	14	3.2			
.020.M	20	17	4			

CONNECTIONS

		LINE		PE
ISS	Solid Cable (mm ²)	Stranded Cable (mm²)	Terminal Block Torque (Nm)	Torque (Nm)
	0.2 - 6	0.2 - 4	0.8	0.8
	0.2 - 6	0.2 - 4	0.8	0.8
	0.2 - 6	0.2 - 4	0.8	0.8
	0.2 - 6	0.5 - 4	0.8	0.8
	0.2 - 6	0.5 - 4	0.8	0.8

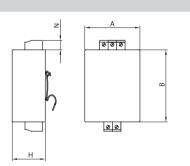
TYPICAL ATTENUATION



MECHANICAL DIMENSIONS mm

FIN27G	A	В	H	N	Weight Kg.	Case
.003.M	65	85	39	11	0.32	1
.006.M	65	85	39	11	0.32	1
.010.M	65	85	39	11	0.32	1
.016.M	65	85	39	11	0.32	1
.020.M	65	85	39	11	0.32	1

CASE 1



ASSEMBLY CONNECTION "M"

